

# CIVIL MEDIATION LEGISLATIVE DECREE 28/2010

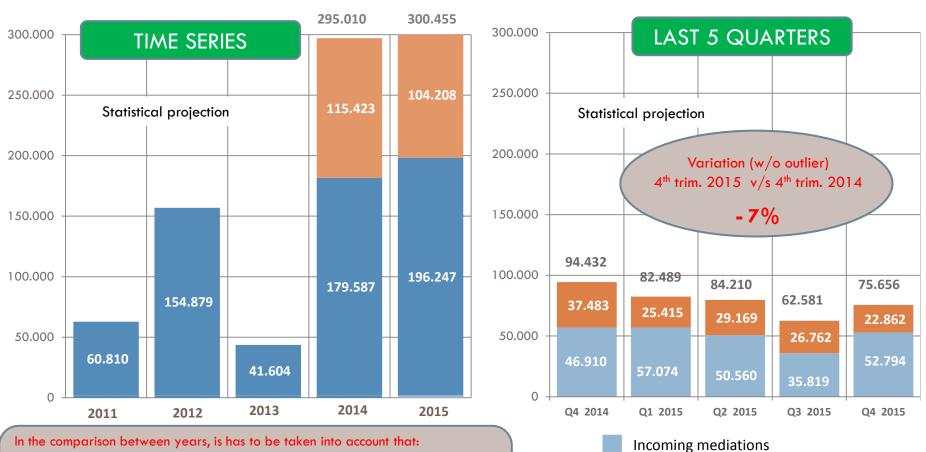
STATISTICS FOR THE PERIOD

JANUARY 1<sup>ST</sup> – DECEMBER 31<sup>ST</sup> 2015



## Incoming mediations

#### March 2011 - December 2015

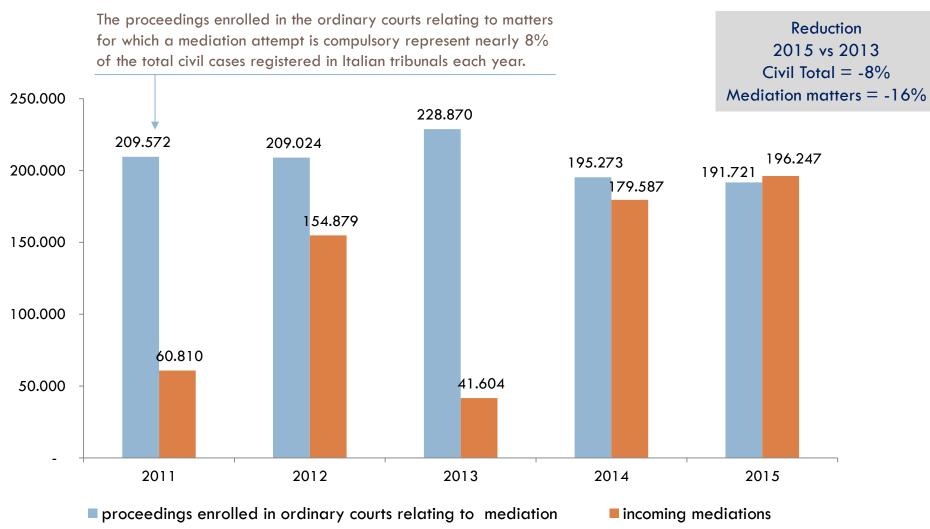


- From 13 December 2012 to 30 September 2013 the compulsory attempt at conciliation was suspended;
- In 2012 there were approximately 45.000 mediations (an average of 11.165 per quarter) for damages from circulation of vehicles and boats, this subject matter is no longer mandatory as of September 20, 2013

Incoming mediations for one mediation firm, statistical *«outlier»* 

## Comparison between cases handled in mediation and those handled in the Tribunals

#### 2011 - 2015



### Mediation firm statistically an ((outlier))

4th quarter 2014 – 4th quarter 2015

- Registered in 2014.
- Has 104 operational sites.
- Manages only insurance contract related litigations:

Incoming cases				
4 <sup>th</sup> quarter 2014	37.483			
1st quarter 2015	25.415			
2 <sup>nd</sup> quarter 2015	29.169			
3 <sup>rd</sup> quarter 2015	26.762			
4 <sup>th</sup> quarter 2015	22.862			

Almost all cases have ended due to the lack of presence of the counterparty:

Resolved cases	With counterparty Agreement not-reached	With counterparty Agreement reached	No presence of counterparty
4 <sup>th</sup> quarter 2014	25	25	36.844
1st quarter 2015	29	29	21.663
2 <sup>nd</sup> quarter 2015	39	19	26.611
3 <sup>rd</sup> quarter 2015	17	17	26.115
4 <sup>th</sup> quarter 2015	34	13	26.672

This firm, for the activities reported above, represents a statistical outlier. For this reason the analysis of subsequent pages are processed without its data.

#### 2015

## Data by subject matter

Condominium	
Property	
Partition	
Wills and inheritance	
Family covenants and agreements	
Lease	
Loans	
Business rents	
Liability for damages from vehicles and boats*	
Medical malpractice damages	
Libel	
Insurance contracts	
Bank contracts	
Financial contracts	
Other proceedings (non mandatory mediations)	
	Total

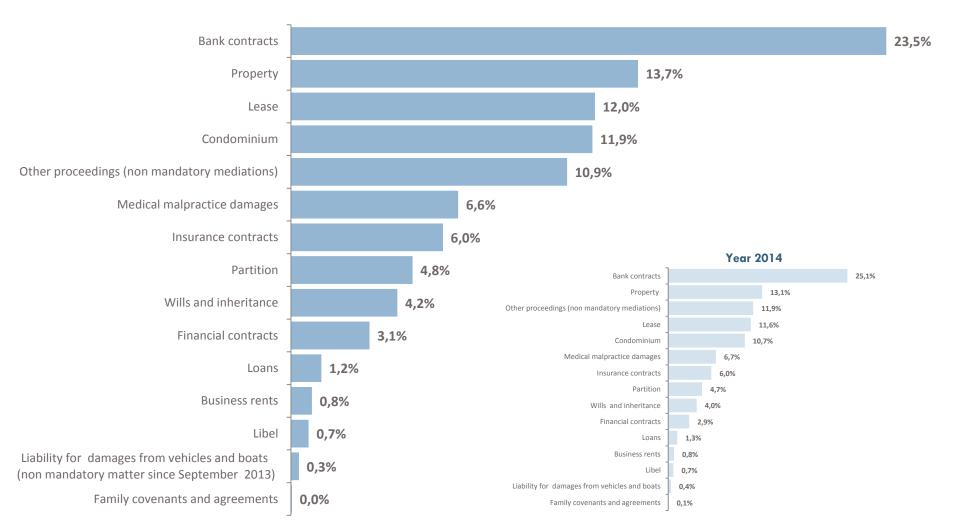
<sup>\*</sup>non mandatory matter since September 2013

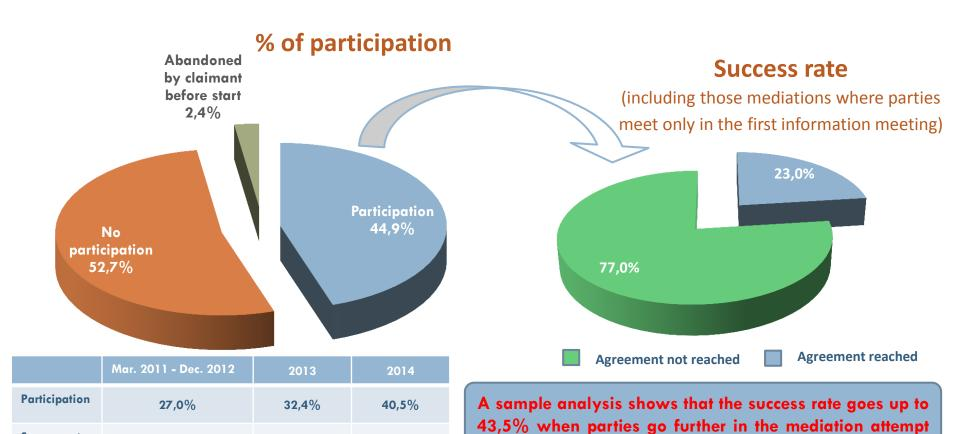
Insurance con	tracts «oı	ıtlier»
---------------	------------	---------

January 1 <sup>st</sup> – December 31 <sup>st</sup> 2015					
INITIAL PENDING	INCOMING	RESOLVED	FINAL PENDING		
6.212	23.368	21.522	8.057		
9.342	26.934	24.717	11.559		
3.469	9.429	8.486	4.413		
2.791	8.210	7.508	3.493		
104	74	85	93		
6.486	23.492	22.680	7.298		
775	2.450	2.331	894		
724	1.668	1.588	804		
1.103	657	624	1.136		
3.799	13.019	12.347	4.472		
477	1.419	1.359	537		
3.450	11.811	11.345	3.917		
12.696	46.094	44.911	13.878		
2.064	6.170	5.923	2.311		
11.001	21.452	20.321	12.133		
64.493	196.247	185.745	74.995		

## Incoming mediations by subject

2015





after the first information meeting

43,9%

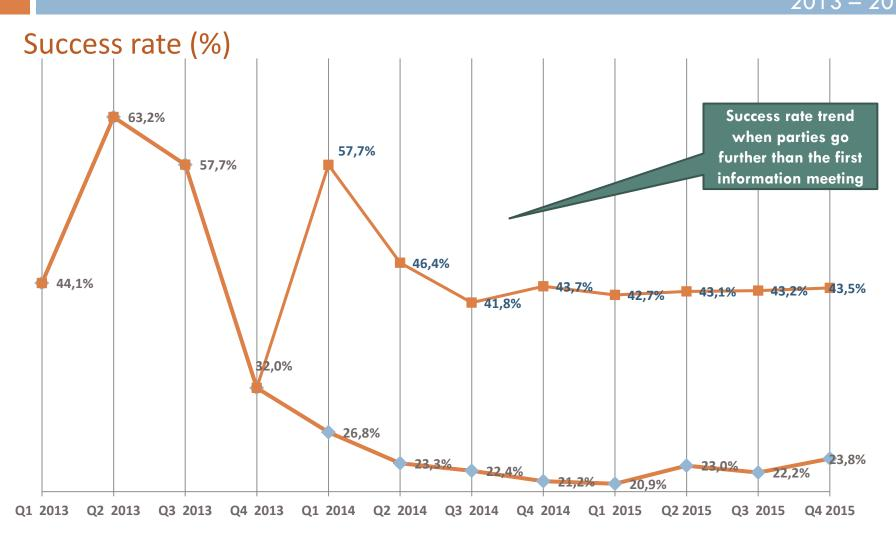
42,4%

47,0% (\*)

Success rate

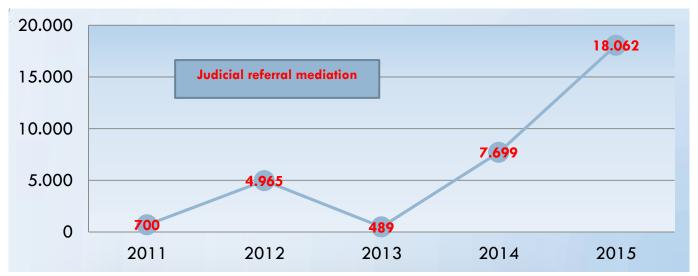
<sup>(\*)</sup> Excluding mediations in which parties participated only in the first information meeting

#### Trend of success rates



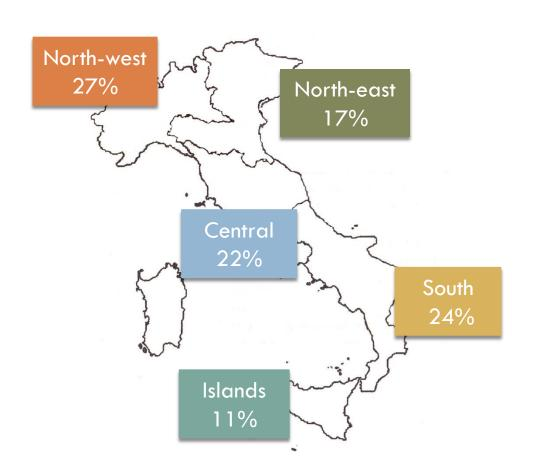
## Categories of mediation – resolved cases

		20	11	20	12	20	13	20	14	20	15
-	Judicial referral	700	1,7%	4.965	3,3%	489	2,0%	7.699	5,6%	18.062	9,7%
	Mandatory mediation (2011-2012)  Mandatory Mediation with easy opt-out at the initial meeting (from end 2013)	31.288	77,9%	129.531	84,9%	13.802	57,5%	131.360	83,8%	151.469	81,6%
	Provided by contract / agreement	200	0,5%	458	0,3%	359	1,5%	1.332	0,6%	823	0,4%
	Voluntary	7.973	19,9%	17.677	11,6%	9.369	39,0%	15.926	10,0%	15.392	8,3%



#### 2015

## Geography of mediations

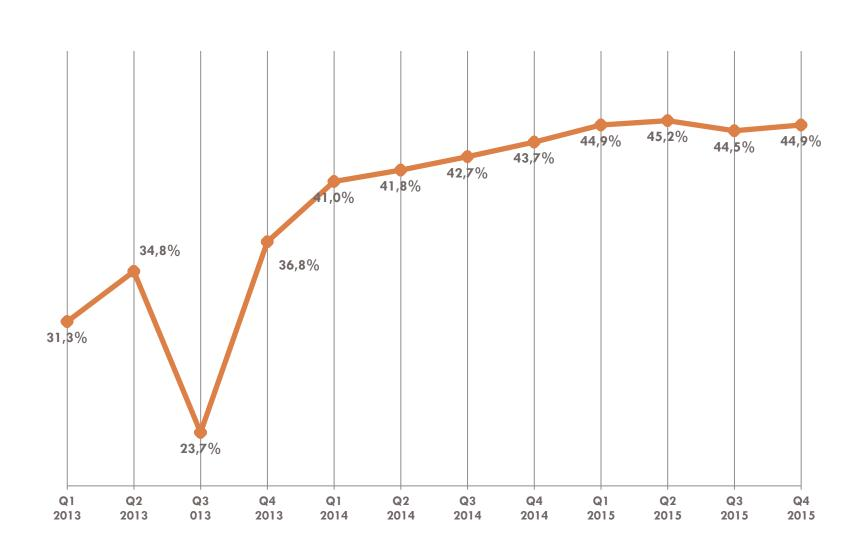


REGIONS	%
LOMBARDY	16,6%
LAZIO	10,7%
CAMPANIA	10,1%
SICILY	7,7%
TUSCANY	7,4%
VENETO	7,0%
EMILIA-ROMAGNA	6,9%
PIEDMONT	6,8%
PUGLIA	5,7%
CALABRIA	4,4%
SARDINIA	3,1%
LIGURIA	2,9%
ABRUZZO	2,3%
MARCHE	2,0%
FRIULI-VENEZIA GIULIA	2,0%
UMBRIA	1,5%
TRENTINO-ALTO ADIGE	1,4%
MOLISE	0,7%
BASILICATA	0,6%
VALLE D'AOSTA	0,2%

Analysis made with a sample of resolved cases

## Rate of Counterparty Participation in a Mediation Process

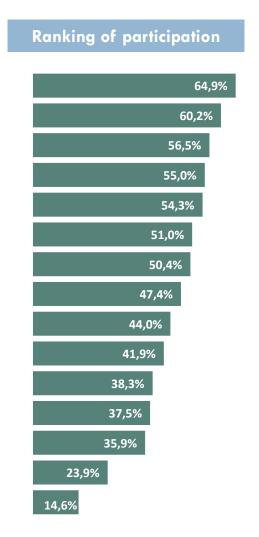
2013 - 2015



#### 

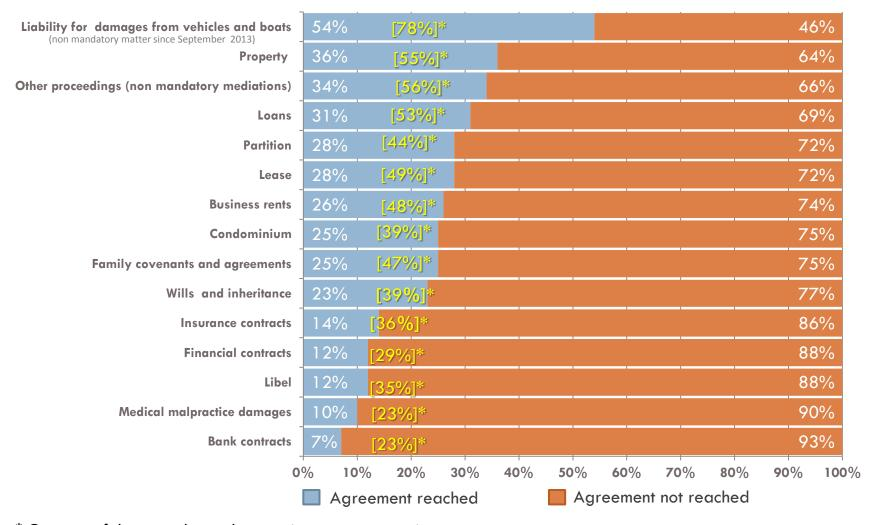
## Participation by subject

Subject	% of participation
Wills and inheritance	64,9%
Partition	60,2%
Family covenants and agreements	56,5%
Property	55,0%
Condominium	54,3%
Business rents	51,0%
Lease	50,4%
Loans	47,4%
Bank contracts	44,0%
Other proceedings (non mandatory mediations)	41,9%
Libel	38,3%
Medical malpractice damages	37,5%
Financial contracts	35,9%
Liability for damages from vehicles and boats (non mandatory matter since September 2013)	23,9%
Insurance contracts	14,6%



## Success rate analysis by subject

2015

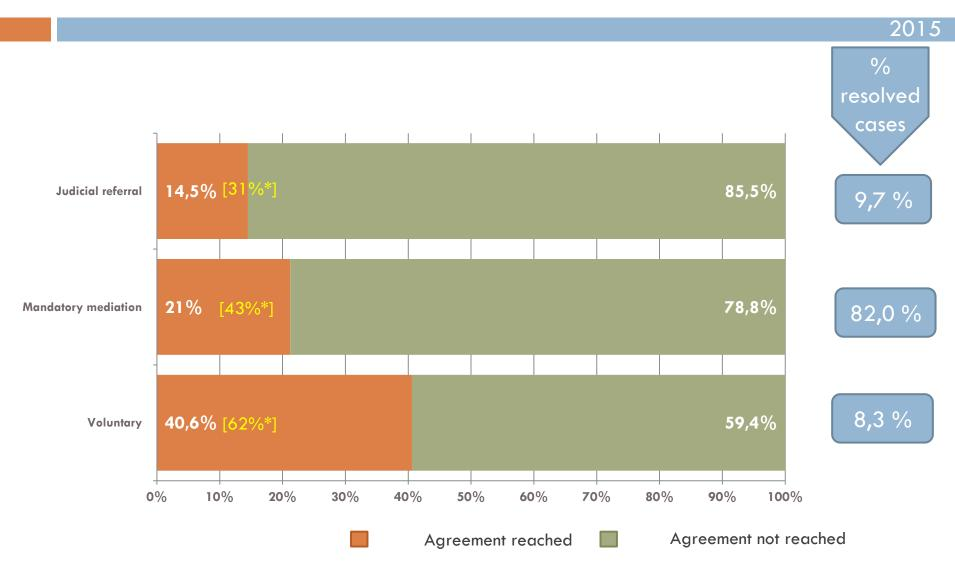


<sup>\*</sup> Outcome of the procedures when parties agree on meeting

## Success rate by type of mediation body

			Sample Survey		
Type of mediation organization	Number of organizations as of 31.12.2015	Resolved	Success rate including cases where the other party did not participate in the process	Success rate including only cases in which both parties participated in meetings following the first information one	
Chambers of Commerce	88	20.361	21,8%	47,8%	
Private organizations	611	94.415	25,9%	46,8%	
Bar associations	107	65.398	18,9%	36,9%	
Other professional associations	88	1.571	32,6%	46,6%	
Total	894	185.745	22,6%	43,5%	

## Success rate of Mediation by Type of Referral

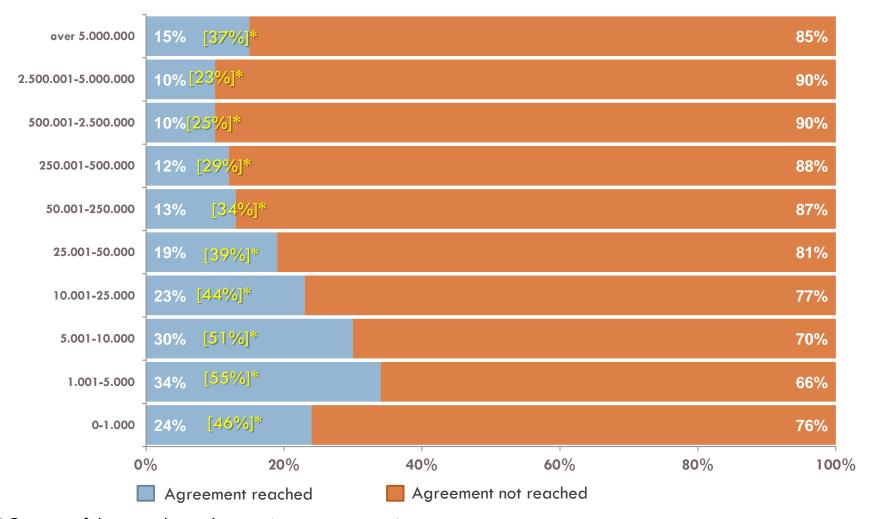


<sup>\*</sup> Outcome of the procedures when parties agree on meeting

## Economic value of mediation disputes

2015





<sup>\*</sup> Outcome of the procedures when parties agree on meeting

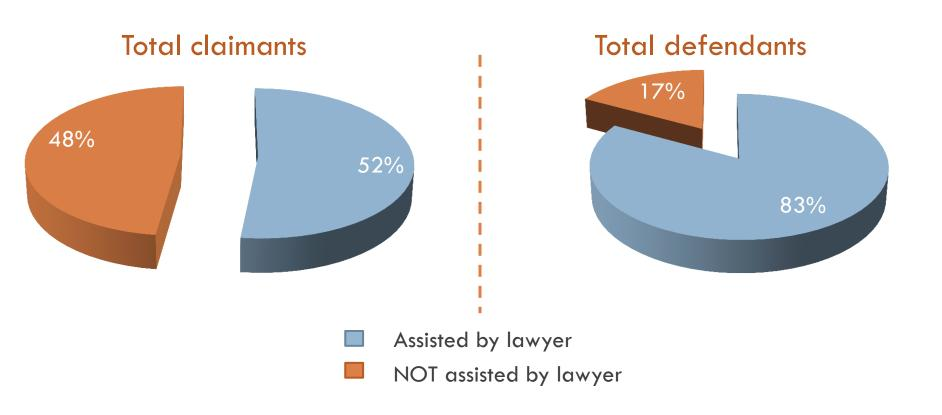
## Legal Aid

### 2013 - 2015

% of <b>claimants</b> to whom legal aid was granted	% of <b>defendants</b> to whom legal aid was granted
1,0%	1,3%

Categories of mediation	% of <b>claimants</b> to whom legal aid was granted	% of <b>defendants</b> to whom legal aid was granted
Judicial referral	1,2%	2,0%
Mandatory mediation	0,9%	1,1%
Voluntary	1,7%	1,6%

Type of mediation organization	% of <b>claimants</b> to whom legal aid was granted	% of <b>defendants</b> to whom legal aid was granted
Other professional associations	0,1%	0,6%
Chambers of Commerce	2,0%	0,5%
Bar associations	0,9%	1,2%
Private organizations	0,9%	1,5%



From September 21<sup>st</sup> 2013 the assistance of parties by lawyers is mandatory for all mandatory mediations

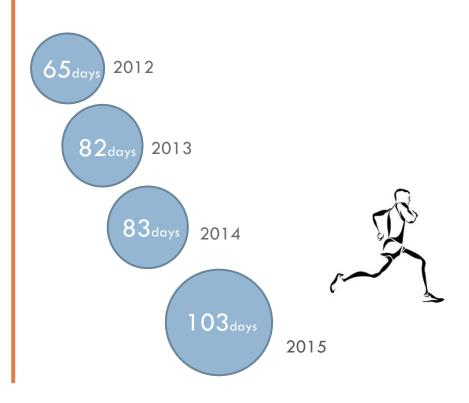
## Days in mediation compared to days in Court

#### CIVIL CASES IN COURTS




#### **MEDIATION**

Cases when an agreement is reached



#### Ministero della Giustizia



Direzione Generale di Statistica e Analisi Organizzativa

Document available at https://webstat.giustizia.it